## Share Spinner

## **How will** you share?

SIDE 1 Share in writing or online SIDE 2

Share with audience



## What you need?

A pair of scissors, pencil and a paperclip.

## How does it work?

- Print and cut out of the spinner.
- 2 Place the paperclip over the centre of the circle.
- 3 Place the tip of the pencil through the paperclip onto the centre of the circle.
- 4 Flick the paperclip to let it spin.
- 5 Ask a question using the question word that the paperclip lands on.



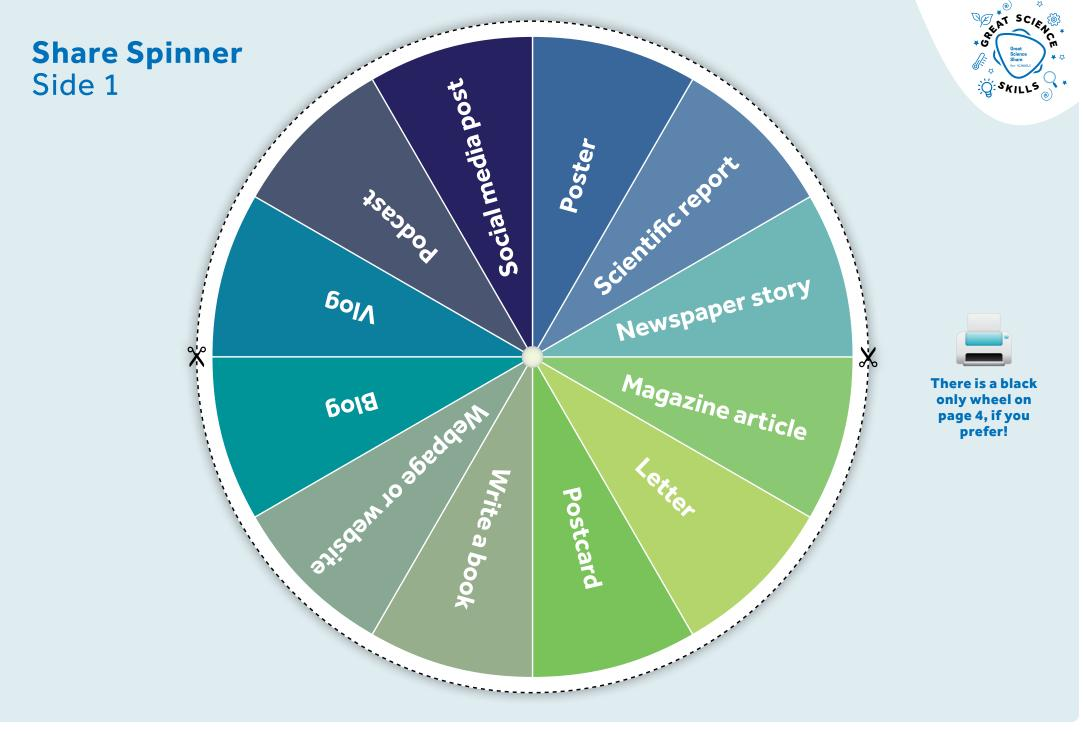


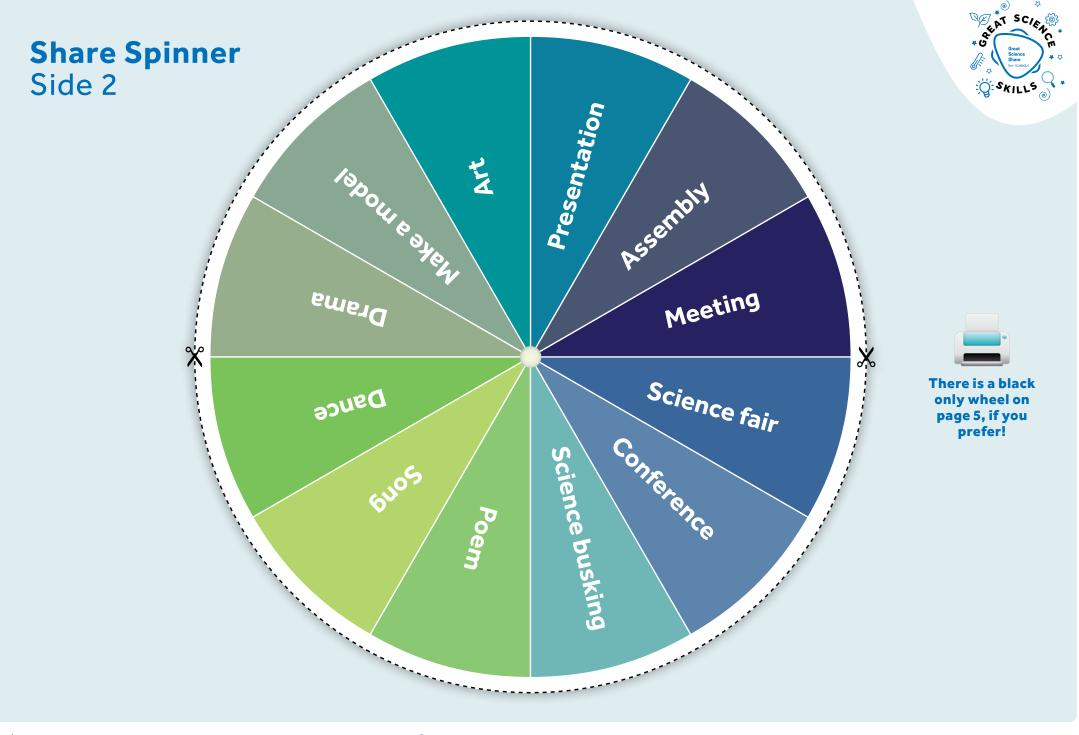
wheel on the next pages for cutting out!



**BOIN** 

Magazine article






**Share Spinner** Social media post Poster scientific report ysespo Newspaper story BOIN Magazine article 31.503N 10 36edq3N Blog lotter Write a book postcard



Side 1

**Share Spinner** Presentation 1900H & SAEM At Assembly Drama Meeting Science fair Dance Conference Science busking 6405 Poem



Side 2